## Pre-Sessional English

## Assignments

Pre-Sessional English

## Introduction

### Importance

- Coursework / assignments
  - 30% of course
    - e.g. 30% midterm exam, 40% final exam, 20% CW1, 10% CW2
  - Related to knowledge needed in exams
- Coursework proves your
  - understanding
  - interest
  - ability

## Vocabulary

- Coursework / Assignment work complete by you that is marked (graded)
- Submit hand in coursework
- Instructions what you need to do
- Deliverables what you need to submit
- Deadline time & date you need to submit the work
- Group Assignment work in a group e.g. 4 students
- Plagiarism copying work resulting in a 'F' or zero mark.
- **Project** long assignment, possibly over a 15-week semester
- Presentation present your work e.g. using PowerPoint slides

### Grades

grade	%	GPA
Α	80	4.0
B+	75	3.5
В	70	3.0
C+	65	2.5
С	60	2.0
D+	55	1.5
D	50	1.0
F	<50	0.0

GPA - Grade Point Average (US system)

## Assignment Report Vocabulary

- Article
- Heading
- subheadings
- Introduction
- Body
- Paragraphs
- Indentation
- Figures

- Tables
- Legend
- Sections
- Conclusion
- References
- Formatting
- Page numbers
- Cover page

#### We will cover these later

## Understanding

## Understanding

- Overview
  - What is it about, what are the requirements?
- Musts
  - Understand how to start, and plan

### Understanding

Read and analyze the instructions

Identify the objectives and goals

Understanding the grading and expectations

# Planning

## Planning

- What you already know
  - In class, lecture notes
- What you need to know

## Planning

Break down the assignment into manageable tasks

Creating a timeline and set deadlines

## Research

## Research

- Sources
  - Multiple sources
  - Good sources
  - Make a note of the sources
    - url, web address
    - date

# Writing

## Writing

- Structured
  - Headings, sub-headings
- Tell a story (has an order)
- Paragraphs
- Topic sentences
- Use examples
- Images / diagrams / tables explain these

No to plagiarism, yes to references



Creating an outline and organizing ideas

Writing a draft and revising it

Checking for grammar and spelling errors

Citing sources and following citation guidelines

## Review (drafts)

### Review

- Do you want higher marks?
- How to present your work
  - Check spelling, grammar
  - Check deliverables, instructions
- Check list tick each item when its done

### Writing

Proofreading and editing the final draft

Ensuring that all requirements are met

Submitting the assignment on time

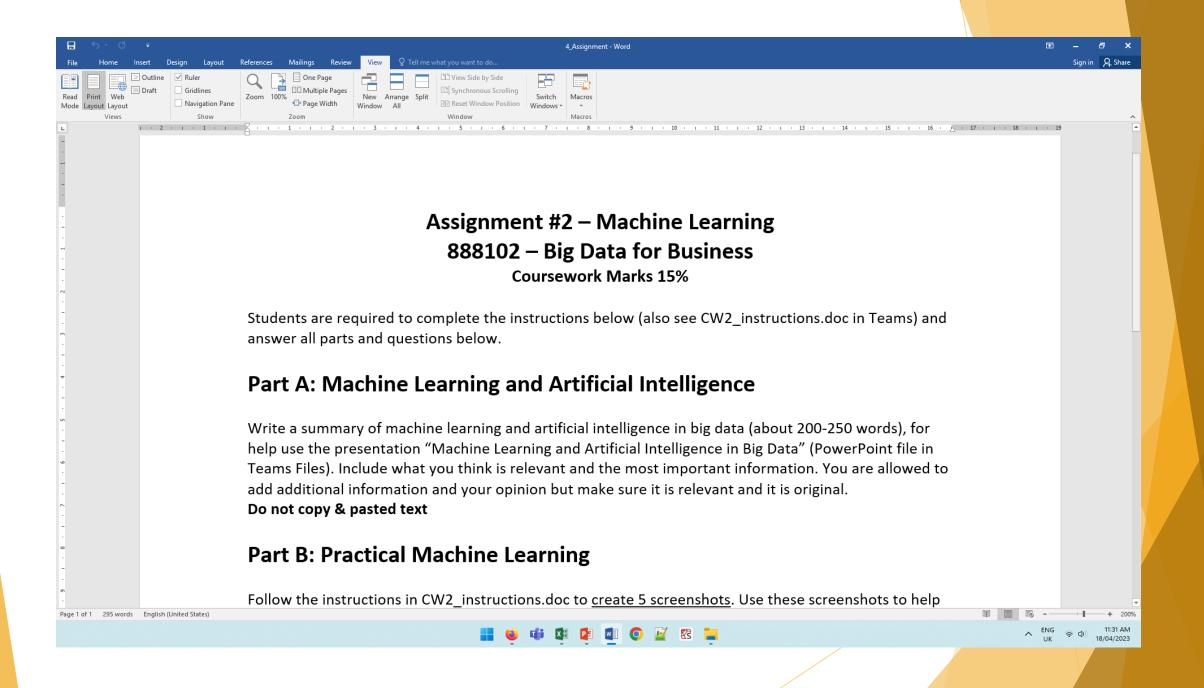
## Submit

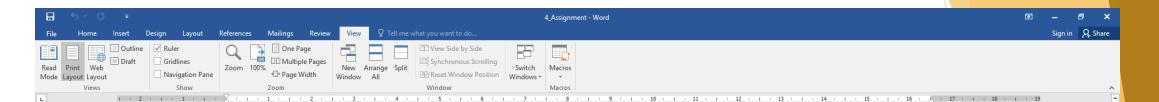
## Submit

- How / where
- What
- Expectations
  - Pass
  - A grade
  - Fail

# Example Assignment

### 4\_Example\_Assignment.doc





#### **Part B: Practical Machine Learning**

Follow the instructions in CW2\_instructions.doc to <u>create 5 screenshots</u>. Use these screenshots to help answer the following questions:

#### **B.1. Linear Regression**

- 1. Explain the two primary statistics about a linear regression line (in Orange called 'x coef' and 'intercept coef'), and how do they help us predict values?
- 2. Evaluate your linear regression model. Use your screenshots to explain
  - a. the predictions, and
  - b. an evaluation metric (e.g. one of MSE, RMSE, MAE, or R<sup>2</sup>)

#### **B.2. K-Nearest Neighbour**

3. Explain how k-nearest neighbour works, and why the results (e.g. in Orange) can sometimes be wrong.

#### **B.3. Logistic Regression**

C----- D-+--

4. Explain the resulting confusion matrix created using logistic regression.

#### Deadline

Coursework set

Thursday 29th September 2022

Page 1 of 1 295 words English (United States)

=

11

m

5

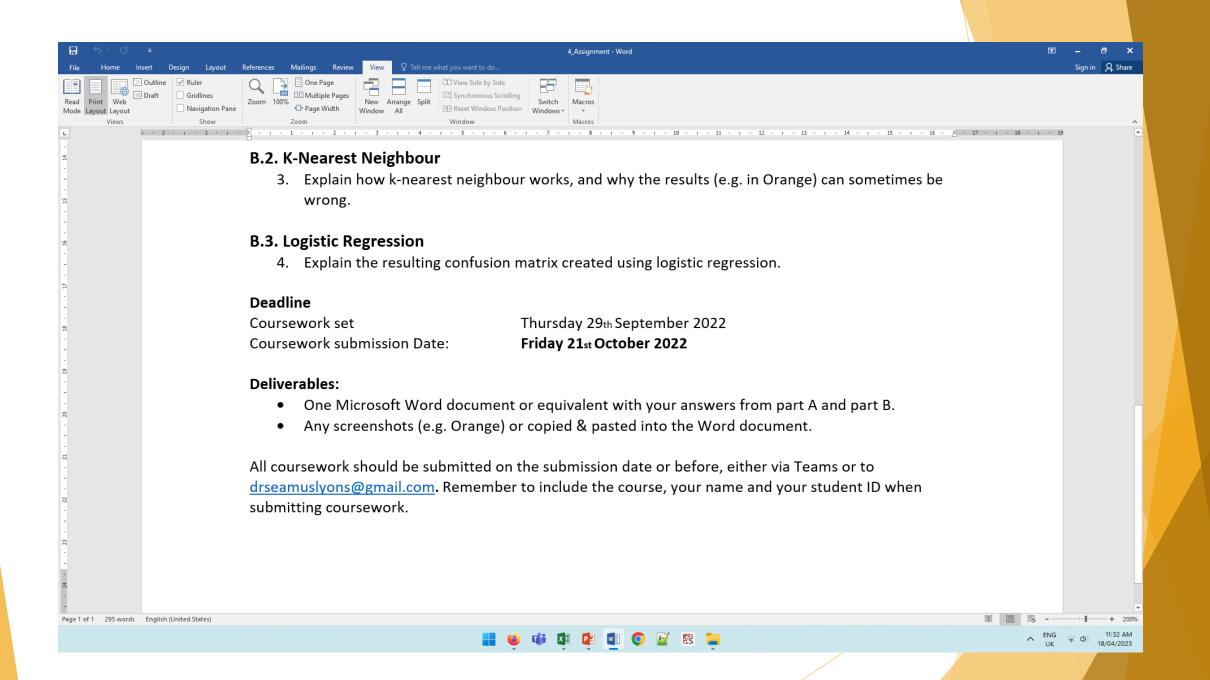
#### 🔡 单 🗰 📭 😰 🐷 🔁 🔛

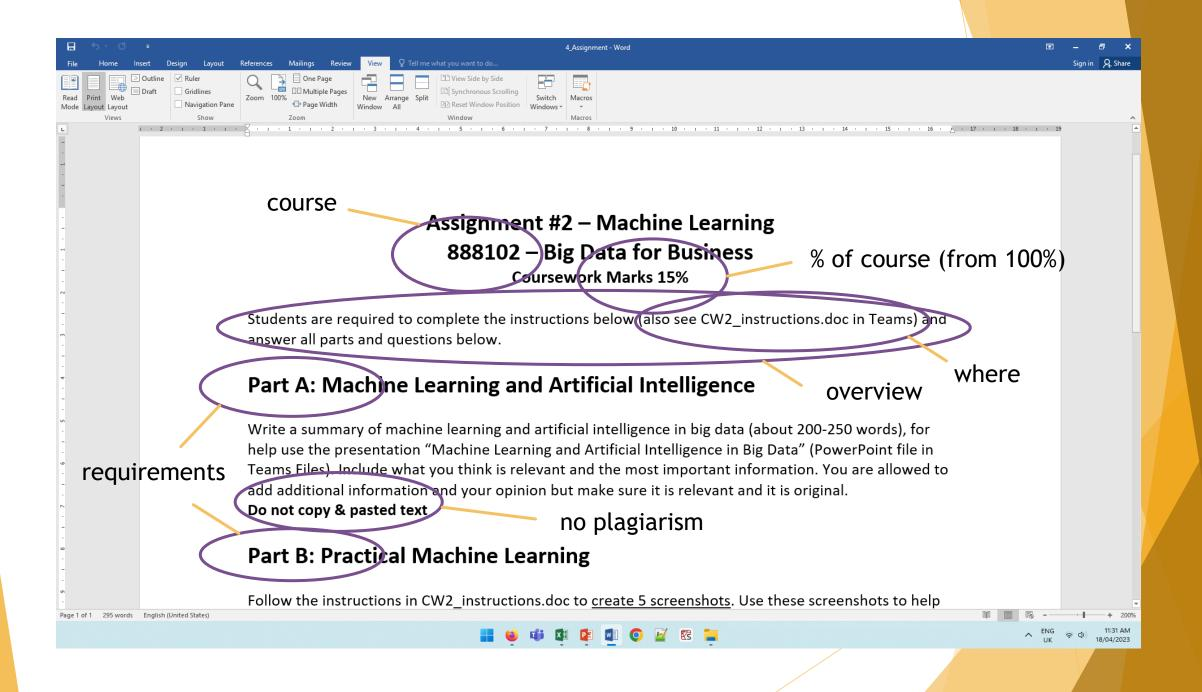
Fulder 24 October 2022

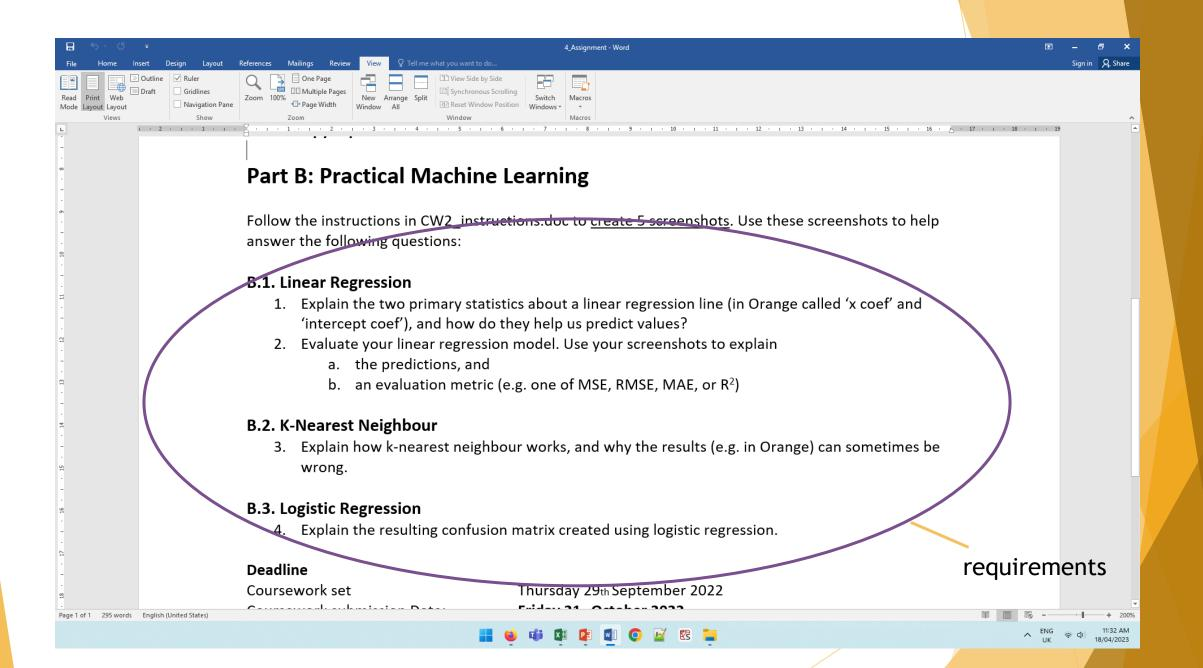
へ ENG 奈 ゆ 11:32 AM UK 奈 ゆ 18/04/2023

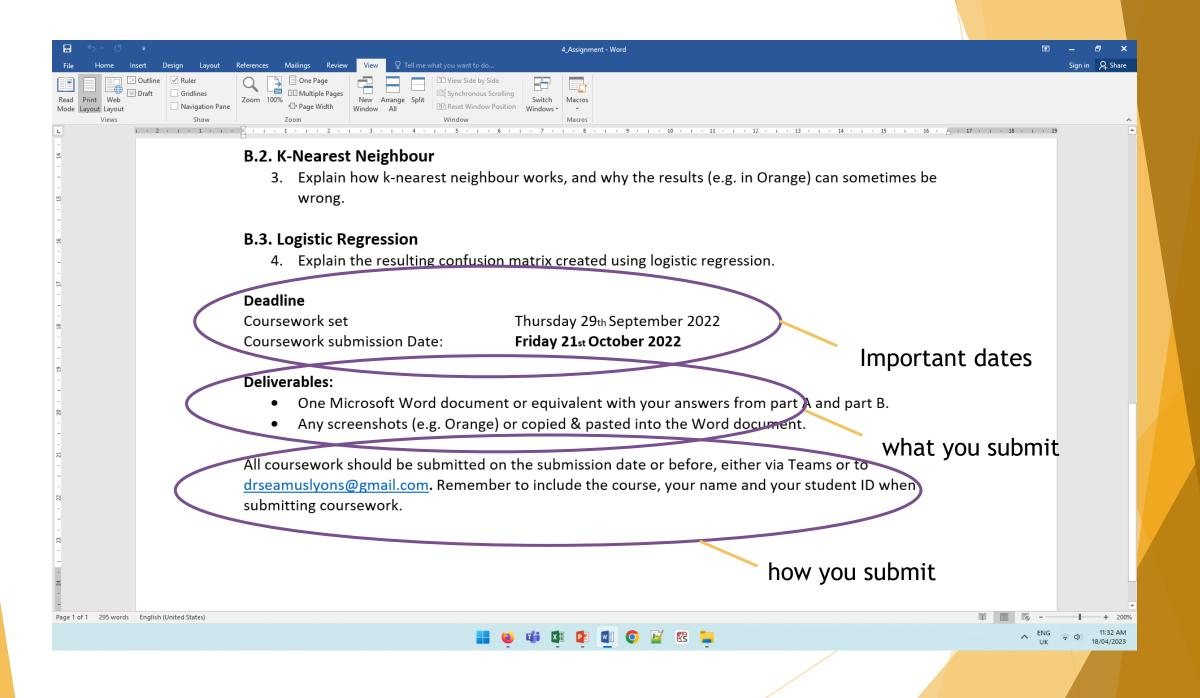
+ 200%

\_ \_









# Course Assignment

### 4\_Course\_Assignment.doc

Thank you! any questions?